

MODEL SUMMARY

This is an electrical model of the zSFP+ connector. This connector supports 10 Gbps Ethernet and 16 Gbps Fiber Channel applications with the ability to support 25/28 Gbps applications.

This model can be used as a standalone model for analysis of connector performance or with other models to complete a channel.

Further information regarding this connector product line and other related Molex zSFP+ products can be found at http://www.molex.com/.

zSFP+ Connector



APPLICABLE PART NUMBER(S): 170382

MODEL TYPE: S-parameter	MODEL FORMAT: Touchstone (*.sNp)
MODEL FILENAME: SP-170382-0001_revC.s8p	DATA FORMAT: Real/Imaginary
MODEL BASIS: Analytical 3-D field solution	MODEL SOURCE: Ansoft HFSS version 14.0
BANDWIDTH: DC - 40.96 GHz	RESOLUTION: 10 MHz steps
REFERENCE: 50 ohms	NUMBER OF POINTS: 4097 (4096 + 1 DC)
NUMBER OF CHANNELS: 2 differential	NUMBER OF PORTS: 8 single-ended
CHANNEL TYPE: Coupled pairs + reference	VALIDATION: TS-170382-0001
MODEL APPLICATION: Fibre Channel, Ethernet	DATA RATE: 28 Gbps

DISCLAIMERS:

Information contained in this document is simulated. Molex Incorporated does not guarantee the performance of the final product to the information provided in this document.

Molex does not represent, warrant or guarantee the accuracy of the information, expressly disclaims all warranties including the implied warranties of merchantability and fitness for particular purpose and shall not be liable for any damages whatsoever arising from use of, or inability to use, the information contained in this document or accompanying electronic file.

The user is responsible for verifying the results of their use of this information, and assumes all risk of doing or not doing so. Use of the electronic file evidences user's agreement to the above terms.

REVISION:	ECN INFORMATION: EC No: UCP2012-3087 DATE: 03/19/2012	Electrical Model Documentation zSFP+, Surface Mount MOLEX CONFIDENTIAL		1 of 8	
DOCUMENT NUMBER: CREATED / REVISED BY:		CHECKED BY:	APPRO\	/ED BY:	
EE-170382-0001		K. Balasubramanian	R. Benson	P. Ca	sher
TEMPLATE ELLENAME: SPMISIZE ANVIAL DOC					



MODEL DESCRIPTION

This model contains 2 differential pairs (and their associated grounds) arranged in a G-S-S-G format circuit board interfaces, which results in an 8-port, single-ended S-parameter matrix. Two power pins are not part of the ports. The signal path represented by the model consists of a surface-mount host card, and an edge card connector inserted into one side of the connector.

The electrical model was simulated using Ansoft HFSS in the Frequency domain. The frequency range of this simulation is from 0 GHz to 40.96 GHz. With Ansoft HFSS the DC values of the S-parameters are extrapolated from the lowest solved frequency (10 MHz).

CONDUCTOR TO PORT MAPPING TABLE

SIGNAL PATHS

Terminals (Host Board)	Ports (Host Board)	Ports (Edge Card)
12	1	2
13	3	4
18	5	6
19	7	8


REVISION:	ECN INFORMATION: EC No: UCP2012-3087 DATE: 03/19/2012	ZSFI MOLEX CONFIDENTIAL	2 of 8		
DOCUMENT NUMBER:		CREATED / REVISED BY:	CHECKED BY:	APPRO\	VED BY:
EE.	-170382-0001	K. Balasubramanian	R. Benson	P. Ca	sher
			TEM	PLATE FILENAME: SPI	MISIZE AI(V.1).DOC



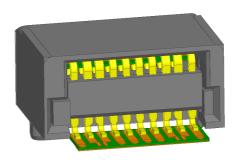
PART ILLUSTRATIONS

Connector


Side



Perspective



Host Card



Host Board Construction Details

Thickness: 0.148mm

Layers: 2 (Microstrip & Ground)
Board Material: Dk=3.8, Df=0.015
Copper: 1.5 oz. (.05mm)

Edge Card



Edge Card Pads

 Pitch:
 0.8 mm

 Ground:
 3.0 x 0.6 mm

 Signal:
 2.2 x 0.6 mm

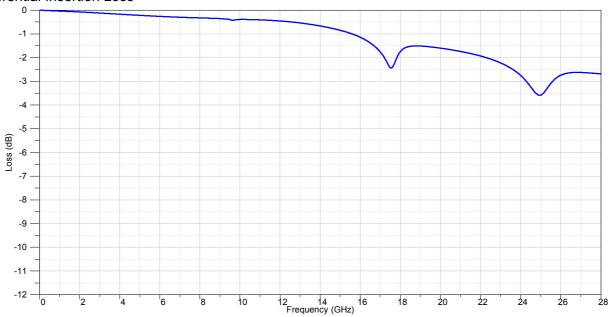
TEMPLATE FILENAME: SPM[SIZE_A](V.1).DOC

REVISION:	ECN INFORMATION:	TITLE: Electrical	SHEET No.		
C	EC No: UCP2012-3087	zSFI	3 of 8		
	DATE: 03/19/2012	MOLEX CONFIDENTIAL			
DOCUMENT NUMBER:		CREATED / REVISED BY:	CHECKED BY:	APPRO\	/ED BY:
EE-170382-0001		K. Balasubramanian	R. Benson	P. Casher	

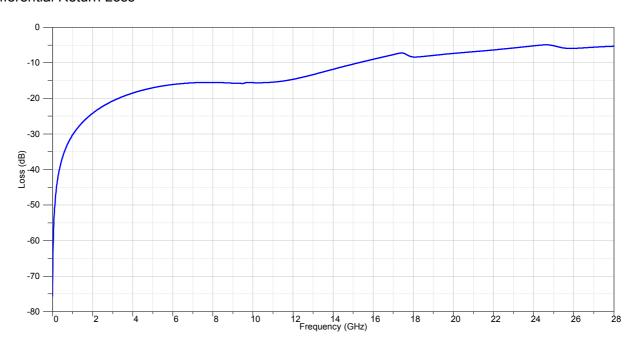


REFERENCE RESULTS

Differential Insertion Loss



Differential Return Loss

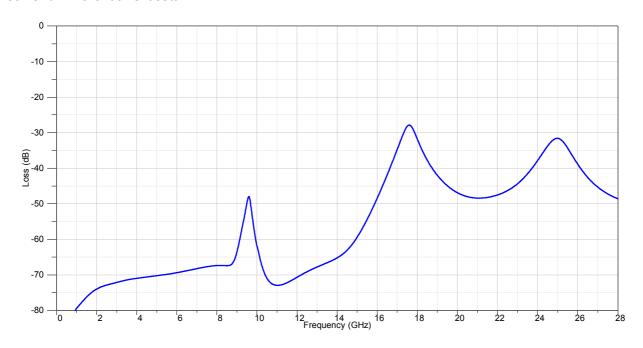


REVISION:	ECN INFORMATION: EC No: UCP2012-3087 DATE: 03/19/2012	TITLE: Electrical zSFF MOLEX CONFIDENTIAL	4 of 8	
DOCUMEN	DOCUMENT NUMBER: CREATED / REVISED BY: CHECKED BY: APPR		APPRO\	VED BY:
EE-	EE-170382-0001 K. Balasubramanian R. Benson P. Ca		sher	
TEMPLATE FILENAME: SPM[SIZE_A](V.1).DOC				



REFERENCE RESULTS

Near-end Differential Crosstalk

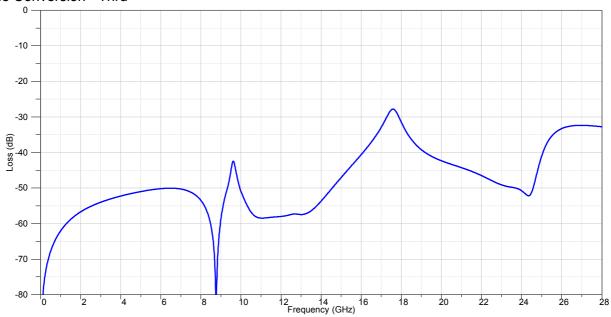


REVISION:	ECN INFORMATION: EC No: UCP2012-3087 DATE: 03/19/2012		Model Document P+, Surface Mount		<u>SHEET No.</u> 5 of 8
DOCUMENT	DOCUMENT NUMBER: CREATED / REVISED BY: CHECKED BY: APPROVED BY			/ED BY:	
EE-170382-0001 K. Balasubramanian R. Benson P. Casher			sher		
TEMPLATE FILENAME: SPM[SIZE_A](V.1).DOC					

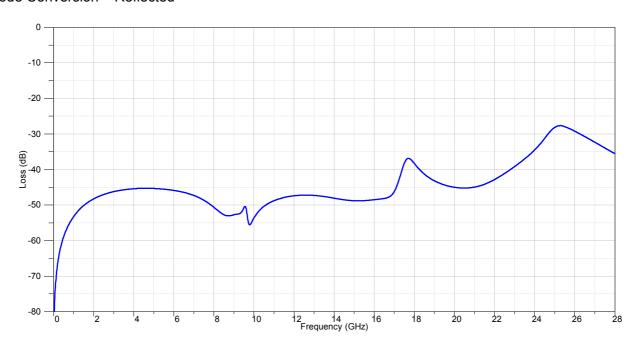


REFERENCE RESULTS





Mode Conversion - Reflected



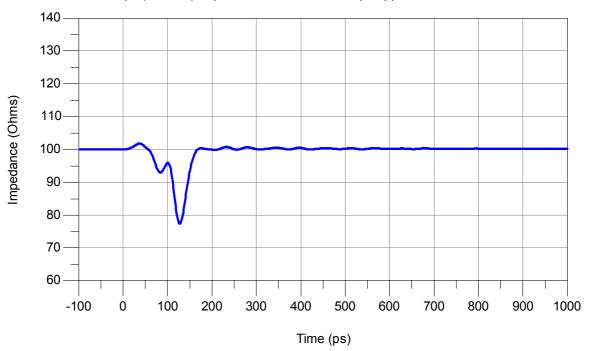
REVISION:	ECN INFORMATION: EC No: UCP2012-3087 DATE: 03/19/2012	TITLE: Electrical zSFI MOLEX CONFIDENTIAL	SHEET No. 6 of 8		
DOCUMENT NUMBER:		CREATED / REVISED BY:	CHECKED BY:	APPRO\	/ED BY:
EE-170382-0001		K. Balasubramanian	R. Benson	P. Ca	sher
TEMPI ATE FILENAME: SPMISIZE ANV 1) DOC					



REFERENCE RESULTS

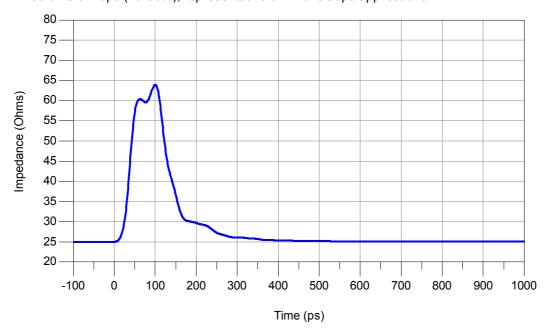
Differential TDR Response

Rise-time of 18ps (20-80%), representative of 14.025Gbps applications



Common Mode TDR Response

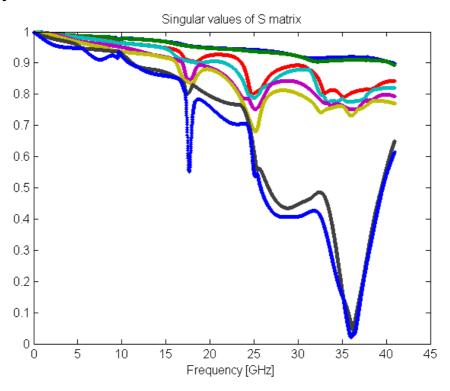
Rise-time of 18ps (20-80%), representative of 14.025Gbps applications



REVISION:	ECN INFORMATION: EC No: UCP2012-3087 DATE: 03/19/2012	ZSFI MOLEX CONFIDENTIAL	7 of 8		
DOCUMENT NUMBER:		CREATED / REVISED BY:	CHECKED BY:	APPRO\	/ED BY:
EE-	-170382-0001	K. Balasubramanian	R. Benson	P. Ca	sher
			TEMI	PLATE FILENAME: SPI	MISIZE A1(V.1).DOC



Model Passivity



REVISION:	ECN INFORMATION: EC No: UCP2012-3087 DATE: 03/19/2012	Electrical Model Documentation zSFP+, Surface Mount MOLEX CONFIDENTIAL		8 of 8	
DOCUMENT	DOCUMENT NUMBER: CREATED / REVISED BY: CHECKED BY: APPROV		/ED BY:		
EE-170382-0001		K. Balasubramanian	R. Benson	P. Ca	sher
TEMPLATE FILENAME: SPMISIZE AVV. 1) DOC					